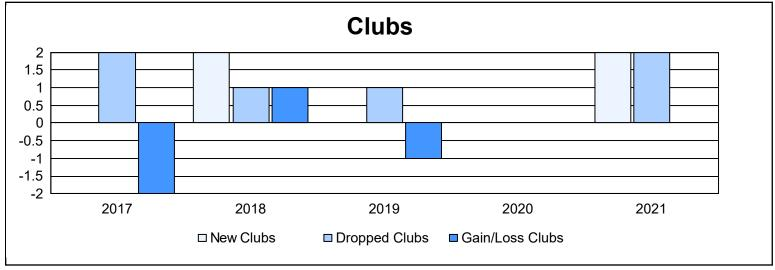
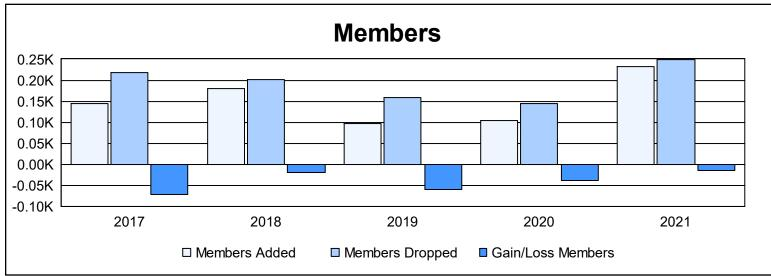
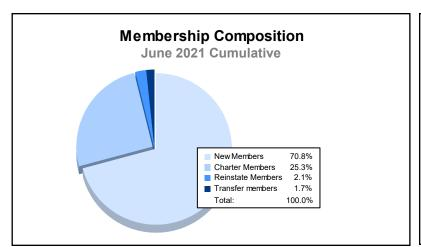
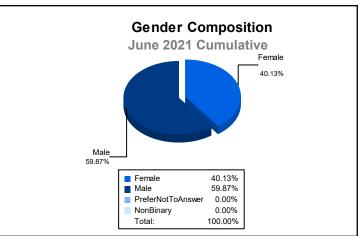
District 18 I As of June 2021 Cumulative

Year	New Clubs	Dropped Clubs	Gain/ Loss Clubs	New Members	Charter Members	Reinstate Members	Transfer Members	Total Member Added	Total Members Dropped	Gain/ Loss Members
2016-2017	0	2	-2	122	3	8	11	144	217	-73
2017-2018	2	1	1	119	49	6	7	181	201	-20
2018-2019	0	1	-1	77	5	4	11	97	158	-61
2019-2020	0	0	0	97	0	3	5	105	144	-39
2020-2021	2	2	0	165	59	5	4	233	248	-15
Average	1	1	0	116	23	5	8	152	194	-42









MBR0065 Page 2 of 2 5/10/2022 2:54:53AM